

上上 <u>Data Specification(特性要求)</u>: (Table-1)

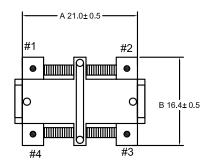
ITEM 項 目	MEASUREMENTS 测 试 腳 位	CHARACTERISTICS 测试範圍	MEASURING CONDITIONS 測試條件 T(℃)=25±3;HR(%)=45±15	REMARK 備 注		
Ls 电感	PIN(1-4)	47mH+50%/-30%	F(kHz) =1 Ug(V) =1	SERIAL MODE 串 联 模 式		
	PIN(2-3)	47mH+50%/-30%	F(kHz) =1 Ug(V) =1	SERIAL MODE 串 联 模 式		
LK 漏感	PIN(1-4) (SHORT PIN2, 3)	470uH MAX	F(kHz) =10 Ug(V) =1	SERIAL MODE 串联模式		
DCR 直 流 電 阻	PIN(1-4)	2.0Ω ΤΥΡ	/	4 WIRE MODE 四线模式		
	PIN(2-3)	2.0Ω ΤΥΡ	/	4 WIRE MODE 四线模式		
HIPOT 耐压	PIN(1-4)/PIN(2-3)	NO BREAKDOWN 漏 电 流≤5.0mA	VAC=1500V/2SEC. F(Hz)=50	/		
PH 相 位	REFER TO LAYOUT DIAGRAM FIG-1 參考原理图(FIG-1)					

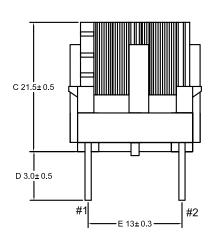
Prepared By ENG:	DATE :	TITLE:	CUSTOMER	MODEL NO:UT20	
Checked By QA:	DATE:		Approved:	REV.:	00
Approved By ENG:	DATE:	LINE FILTER	Date:	PAGE 1 OF 3	

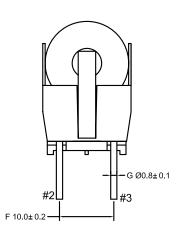


OUTLINE DIAGRAM(外观图):

UNIT: mm



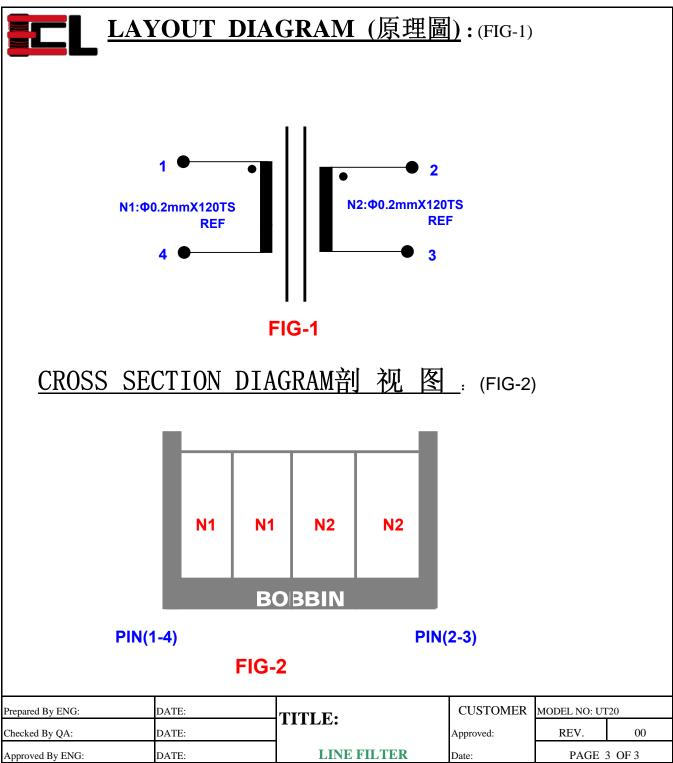




NOTES:

- 1. The product must be impregnated varnish #642. 产品须含浸凡立水#642.
- 2. The product should be according to RoHS 产品要符合RoHS

Prepared By ENG:	Date :	TITLE :	CUSTOMER	MODEL NO.: UT20	
Checked By QA:	Date :		Approved:	REV.:	00
Approved By ENG:	Date :	LINE FILTER	Date:	PAGE	2 OF 3



免责条款 Disclaimer

Specifications and appearances may change without notice. All statements, technical information and recommendations herein are based on tests that we believed to be reliable, but the accuracy and completeness are not guaranteed. Before using, user should determine the suitability of the product for its intended use, and the user assumes all risks and liabilities whatsoever in connection therewith. Neither the seller nor the manufacturer shall be liable for any loss or damage, direct, incidental or consequential, including loss of profits or revenues arising from the use or inability to use the product. Any statements or recommendations shall have no effect unless contained in an agreement signed by authorized personnel of the seller and manufacturer.

依美电感保留更改产品资料和外观的最终权利而无需事先通知。如有任何争议,依美电感保留最终决定权。此中文免责条款为英文版本译本,如中、英文两个版本有任何抵触或不相符之处,应以英文版本为准